

## Al Reader: Instructor Access & Management

Video Walkthrough: CLICK TO VIEW


# WHAT IS THE MCGRAW HILL AI READER?

McGraw Hill's AI Reader provides students with an embedded generative AI learning tool that creates a more flexible learning environment to drive meaningful engagements and a deeper conceptual understanding of your course content.

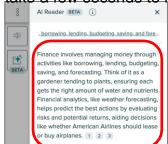
## **USE AI READER**

## Generate an explanation:

- Step 1: Highlight. Within your eBook, highlight any text that is challenging. This can be a single word, sentence, or multiple paragraphs.
- Step 2: Click on Al button. After highlighting the text where you want assistance, click on the Al button in the tool bar.



 Step 3: Simplified Explanation. At this point, the AI Reader side panel will slide open and the tool will use McGraw Hill's proprietary AI model to generate an alternate explanation. Generation may take a few seconds to render.



#### Additional actions:

 Simplify further: After generating a response, click "Simplify this further" to generate an even simpler alternate explanation.



 Quiz me: Click "Quiz me" to generate up to three check-for-understanding questions. You can access these questions with the "+" button and navigate with the arrows.



 Regenerate: Click the regenerate button to view different explanations.







 Citations: Under the AI-generated explanation, you will see at least one number that denotes there is a citation available. That reference will take you into the source content where the explanation originated.

Think of publicly listed firms like an item in an open marketplace where anyone can come in and shop and learn information about what is available. Private companies are not available to the public, only a small set of investors and manager companies and information is less available 1 2 3

 Like/Dislike: Click the thumbs up or thumbs down icons to inform the system if the explanation and/or quiz questions were helpful. Rating the tool will help it improve over time.

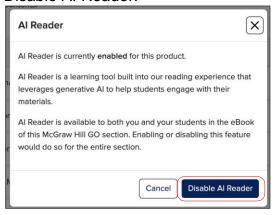


## **DISABLE/ENABLE AI READER**

 Step 1: Navigate to the Al Reader button.



 Step 2: Click on the Al Reader button. If you would like to disable the Al Reader, click on the button labeled Disable Al Reader.



If you decide you want to enable it at any time, you can simply click on Enable AI Reader.

